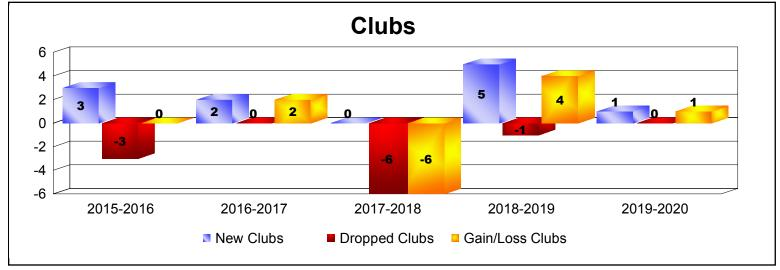
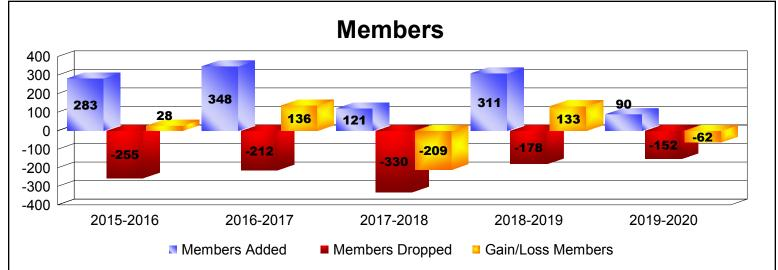
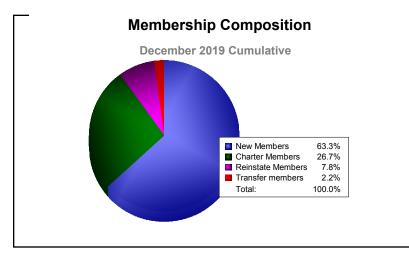
District LA 3

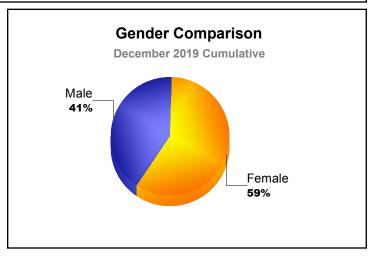
As of December 2019 Cumulative

Year	New Clubs	Dropped Clubs	Gain/ Loss Clubs	New Members	Charter Members	Reinstate Members	Transfer Members	Total Member Added	Total Members Dropped	Gain/ Loss Members
2015-2016	3	-3	0	182	83	13	5	283	-255	28
2016-2017	2	0	2	225	70	50	3	348	-212	136
2017-2018	0	-6	-6	108	2	2	9	121	-330	-209
2018-2019	5	-1	4	157	150	1	3	311	-178	133
2019-2020	1	0	1	57	24	7	2	90	-152	-62
Average	2	-2	0	146	66	15	4	231	-225	5









MBR0065 Page 1 of 1 1/6/2020 4:32:04AM